



COMPOSITION

Medium density fiberboard (MDF) base board coated with decorative paper on both sides and lacquered with UV treatment on its front face.

When they are supplied as finished components, PUR glue and ABS or PMMA edge-band are used to cover the edges.

RECOMMENDED APPLICATIONS

Furniture and furnishing components suitable for use on vertical and horizontal surfaces.

BASE BOARD CHARACTERISTICS

Dimensional tolerances

	Property	Value	Standard
	Length and width	±2 mm/m	EN 324-1
•	Thickness	± 0,3 mm	EN 324-1
	Squaring	± 2 mm/m	EN 324-2

Dhyaiaal	0	ahaniaa	l properties	
Physical	& me	cnanica	i properties	

Physical 8	& mechanical properties		Thickness (mm)		
	Property	10-12	16-18	19-25	Standard
	Density (kg/m³)	780±50	730±50	700±50	EN 323
	Internal bond (N/mm²) – min.	1,05	1,00	1,00	EN 319
1	Thickness swelling 24h (%) – min.	15	12	10	EN 317
	Bending strength (N/mm²) – min.	22	20	18	EN 310
	Modulus of elasticity (N/mm²) – min.	2500	2200	2100	EN 310
\bigcirc	Moisture content (%) – range		4 - 11		EN 322
(\$/02)	Sand content (%) - max.		0,05		
	Standard formaldehyde emission classification (classification available upon request)	(EO:	E1 (E05 – CARB2 – TSCA)		EN 13986
	Fire performance (classification)		D-s2, d0		



Date / 16 / 06 / 23 Last revision / 17 / 04 / 24
Ref.: OTFT-087

Rev: 2



COATING CHARACTERISTICS

Physical & mechanical properties

	Property	ZENIT HORIZON	Standard
	Stain resistance	Grade 5	EN 14323: 17
A SECONDARY OF THE SECO	Resistance to cold liquids	Grade 5	EN 12720:09
	Cross cut test (adherence)	Grade 1	ISO 2409 : 13
3	Crack resistance	Grade 5	EN 14323: 17
(X)	Cold check (40 cycles:1h 60 °C,1h -20°C,15' room tem.)	No damage	AIDIMME
	Light fastness	Blue scale: >6 Grey scale: 5	EN 14323: 17
	Dry heat resistance	Grade 5	EN 12722:09
(8)	Damp heat resistance	Grade 5	EN 12721:09
5	Scratch resistance (diamont point cone, radius 0.09 mm)	Grade 4 (5N)	EN 438.2
	Abrasion resistance	Grade 4 (PI≥350)	EN 14322: 17
	Resistance to water steam	Grade 5	EN 14323: 17
0	Resistance to impact stress (large diameter steel ball)	200 cm	EN 14323: 17
	Measures tolerance (edged parts)	± 0,5 mm	ALVIC
	Antibacterial efficacy (24 hours)	100%	ASTM E2180:07 JIS Z2801:06
	Warping tolerance	2 mm/1 m	ALVIC
	Plain color tolerance	∆E ≤ 0,70	CIELab D65/10°
	Gloss (60°)	4 ± 1 GU	ISO 2813

Evaluation of surface defects

To be visible under the above conditions not be considered admissible defects (bigger than 1 mm²) as follows:

- 1. Viewing distance: 70 cm.
- 2. Position of workpiece: vertical (installation conditions).
- 3. Lighting: diffused light of white fluorescent lamps.
- 4. Observation time: maximum 20 seconds.

Quality standard

The supplying conditions for the panels are:


- 70% flawless panels / 30% panels with maximum 3 defects.
- 2. For a more convenient use, these defects are marked.
- Any defect in the perimeter of the board, up to one centimeter inward, will not be considered as such because it is in an area that needs to be discarded when processing.

*Quality certified by the laboratories





USE RECOMMENDATIONS





The panels should be checked upon receipt so that any eventual issue can be communicated as soon as possible. Avoid exposure of the product to sunlight (UV radiation) and other sources of heat. Store in a ventilated area. Use a FIFO inventory management system to avoid the mixing of products of very different dates of production, which, with the slight changes in the qualities of coatings, might lead to visible differences between them.

The recommended range of environmental conditions of storage and use is as follows:

Temperature: 10°C - 40°C Humidity: 30% - 70%


The boards should be checked upon receipt so that any eventual issue can be communicated as soon as possible.



Horizontal storage

The panels must not be placed directly on the ground. Whenever possible, the storage support media supplied with each pack should be used and placed in the same position in order to maintain a uniform and level height and to prevent deformation of the boards. For the length of 2750 mm at least 4 supports should be used distributed uniformly.

When stacking multiple packs, up to a recommended maximum of four, the supports of different packs must be aligned vertically in order to transfer the weight to the lower layers without deforming the panels. To protect the surface of the panels, use upper and lower panels protections.



Vertical storage

Although it should be avoided whenever possible, a limited number of boards may be stored vertically in racks with a support surface for the panels, so as to prevent warpage, and a minimum inclination of 10°.



Handling & transport

Avoid at all times the negative impact that moisture may have on the panels by preserving the integrity of the shrink wrap protective film until final use. If any previous operations of loading, transport, unloading, etc. have caused the protective film to deteriorate, the pack should be rewrapped as soon as possible. Likewise, cut pieces should also be protected from moisture until they are edged.

In manual handling of the boards protective gloves and safety shoes must be worn in order to avoid injury. During machining of the panels, appropriate suction systems must be used and, if necessary, protective masks to prevent breathing in of dust generated from the panel.

The panels must not be dragged on any surface that may cause deterioration of any of their faces. During all handling and machining it is essential to prevent particles, machined material and protective film residues or any other dirt from being caught between the pieces, since, with the cumulative weight of several units, visible marks may be produced on the lacquered surface. This precaution is especially critical for high gloss coatings.



*Quality certified by the laboratories

GAIDIMME @



USE RECOMMENDATIONS



Cleaning

The protective film of the panels must be removed once installation is complete or a maximum of 6 months after delivery, in order to ensure that no adhesive residue remains on the surface.

For cleaning, it is recommended to use a nonabrasive cloth moistened with soap and water and immediate subsequent drying.

Under no circumstances must harsh chemicals be used such as solvents, alcohol, ammonia, etc.



Applications

The characteristics of the product enable it to be used on both vertical and horizontal surfaces.

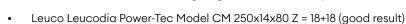
The information contained in this document does not relieve the purchaser, transformer, assembler and/or final user of the obligation to check the compatibility of the material with the planned use and installation.

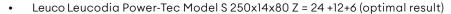


Machining recommendations

The panel can be cut with any normal cutting disc, provided that it is adequately sharpened. It is recommended to use discs with an angle of attack that is not too aggressive in order to avoid splintering. An example of a suitable disc would be the Freud LU3F with -3° back-slanted teeth.

As guidance, for squaring, the LU3F model can be used with disc diameter = 300 mm, plate width = 3.2 mm, body width = 2.2, axle = 30 mm and number of teeth = 96. For edging, it is advisable to use a diamond cutter, the more teeth, the better the result. With a Homag edger, two suitable options are as follows:





The choice of one or the other depends on the durability the user gets from each.

It is essential to discard at least one centimeter around the perimeter of the board.



Updates

This document may be modified at any time by the company without any express obligation to send any updated edition to all original recipients. To verify that you have the latest edition available, you are advised to contact the customer service department of Alvic Group.



Rev: 2